

SCALE(m)

1:100

**KEY** 

OG OBSCURE GLASS

SUGGESTED POSITION
OF SOIL PIPES

P PROTECTED STAIRCASE
-30MIN FIRE RESISTING

GC GARAGE CEILING
-30MIN FIRE RESISTING

CF FIRE RESISTING DOOR -30MIN FIRE RESISTING CLOSING FLUSH

E WET ROOM-MECHANIC.
VENTILATION IN PLACE



Solo Timber Frame

Chris Davenport 01892 771354 07801 427943 The Old Dairy, Hodore Farm, Hartfield, East Sussex, TN7 4AR

Proiect

### Bespoke Dwelling

1-7 School Lane Upware Road Upware, CB7 5ZR

Drawing number: P/04

Drawing Name

# PROPOSED FRONT & REAR ELEVATIONS

Drawn by

Arch designer:

Simona P

ate

21/08/2018

Drawing Scale

1:100 @ A3

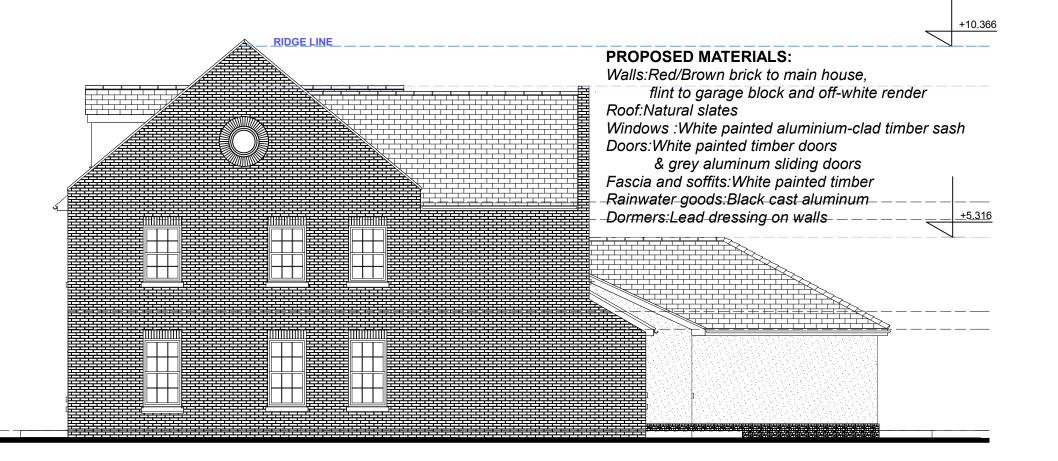
NOTES:

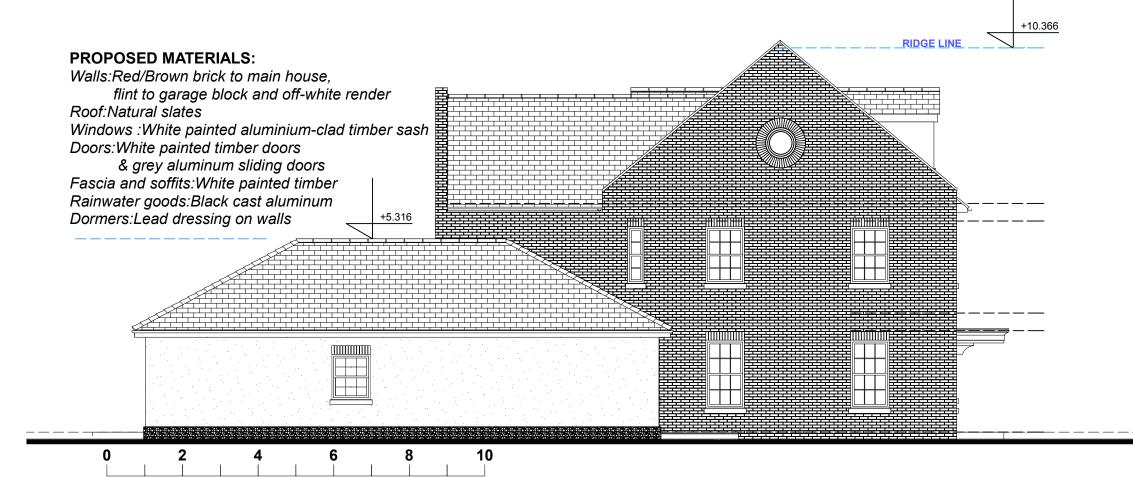
COPYRIGHT RETAINED BY AGENT

THIS DRAWING MUST NOT BE SCALED

ALL DIMENSIONS TO BE CHECKED ON SITE BY CONTRACTOR PRIOR TO COMMENCING WORK OR ORDERING ANY MATERIALS.

ANY DISCREPENCIES TO BE NOTIFIED IMMEDIATELY.





SCALE(m) 1:100 **KEY** 

OG OBSCURE GLASS

SUGGESTED POSITION
OF SOIL PIPES

P PROTECTED STAIRCASE
-30MIN FIRE RESISTING

GC GARAGE CEILING
-30MIN FIRE RESISTING

CF FIRE RESISTING DOOR -30MIN FIRE RESISTING CLOSING FLUSH

E WET ROOM-MECHANIC.
VENTILATION IN PLACE



Solo Timber Frame

Chris Davenport 01892 771354 07801 427943 The Old Dairy, Hodore Farm, Hartfield, East Sussex, TN7 4AR

Project:

#### Bespoke Dwelling

1-7 School Lane Upware Road Upware, CB7 5ZR

Drawing number: P/05

Drawing Name

## PROPOSED SIDE ELEVATIONS

Drawn by

Arch designer:

Simona P

Date 21/08/2018

Drawing Scale 1:100 @ A3

NOTES:

COPYRIGHT RETAINED BY AGENT

THIS DRAWING MUST NOT BE SCALED

ALL DIMENSIONS TO BE CHECKED ON SITE BY CONTRACTOR PRIOR TO COMMENCING WORK OR ORDERING ANY MATERIALS.

ANY DISCREPENCIES TO BE NOTIFIED IMMEDIATELY.



### **KEY**

OG OBSCURE GLASS



P PROTECTED STAIRCASE
-30MIN FIRE RESISTING

GC GARAGE CEILING
-30MIN FIRE RESISTING

CF FIRE RESISTING DOOR -30MIN FIRE RESISTING CLOSING FLUSH

E WET ROOM-MECHANIC.
VENTILATION IN PLACE



Solo Timber Frame

Chris Davenport 01892 771354 07801 427943 The Old Dairy, Hodore Farm, Hartfield, East Sussex, TN7 4AR

Project:

### Bespoke Dwelling

1-7 School Lane Upware Road Upware, CB7 5ZR

Drawing number: P/06

Drawing Name

### PROPOSED SECTION

Drawn by

Arch designer:

Simona P

Date

21/08/2018

Drawing Scale 1:100 @ A3

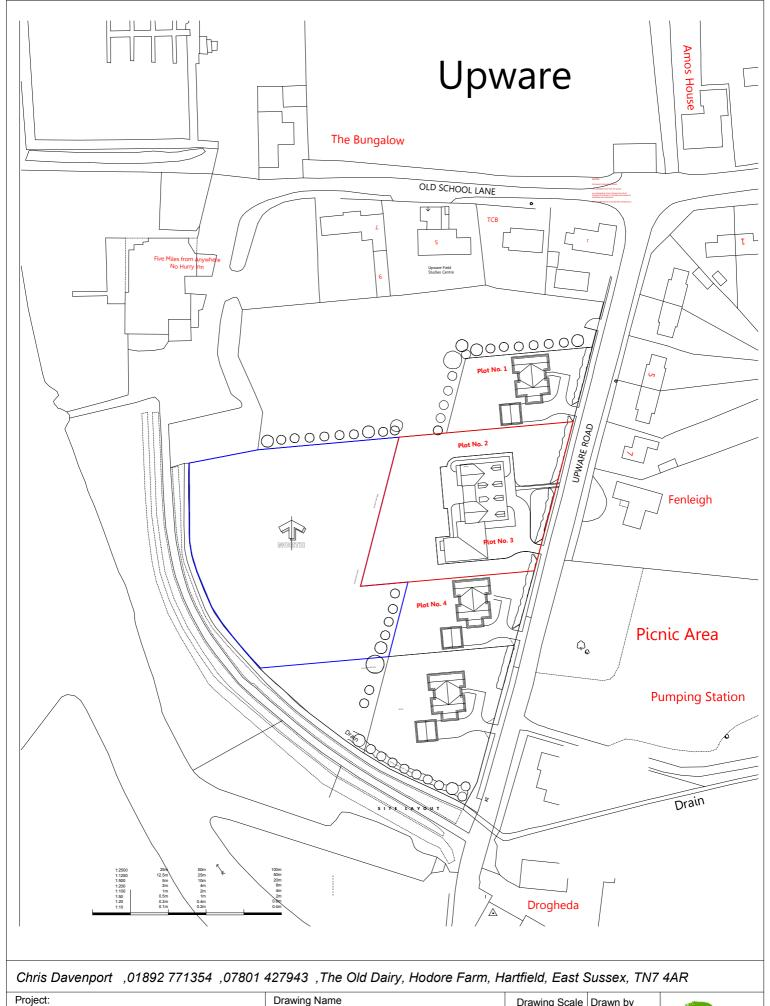
NOTES:

COPYRIGHT RETAINED BY AGENT

THIS DRAWING MUST NOT BE SCALED

ALL DIMENSIONS TO BE CHECKED ON SITE BY CONTRACTOR PRIOR TO COMMENCING WORK OR ORDERING ANY MATERIALS.

ANY DISCREPENCIES TO BE NOTIFIED IMMEDIATELY.



Project: **Bespoke Dwelling**1-7 School Lane
Upware Road
Upware,
CB7 5ZR

SITE LOCATION PLAN

Drawing number: P/07

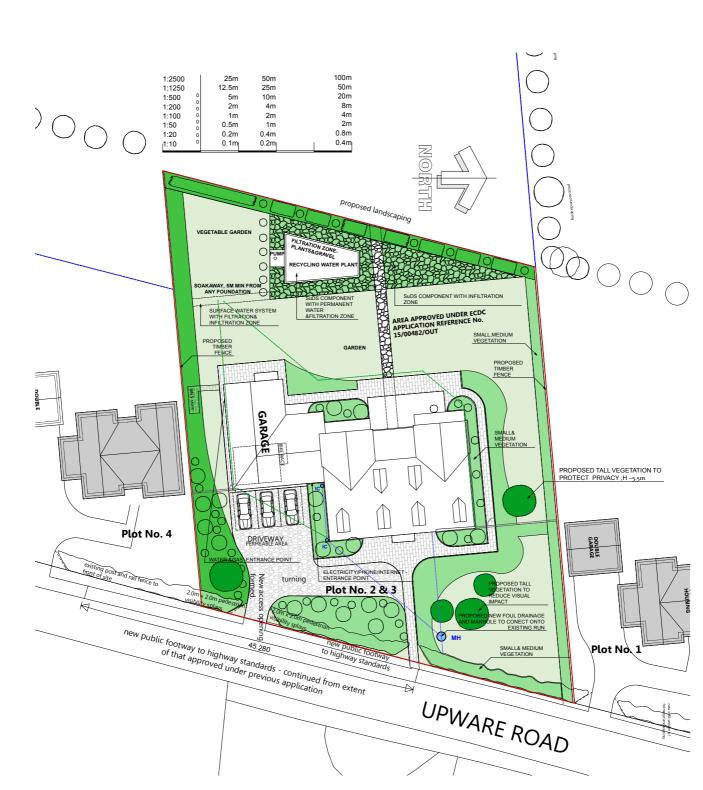
Drawing Scale Drawn by
1:1250 @ A4 Arch designer:
Simone P

Rev:

Date

21/08/2018





**TOTAL AREA TAKEN IN ACCOUNT:2775sgm** 

PERMEABLE DRIVEWAY:197.48sgm

IMPERMEABLE AREAS(eg buildings,patios,footways):661sgm

**GREEN AREAS:1917sgm** 

Chris Davenport ,01892 771354 ,07801 427943 ,The Old Dairy, Hodore Farm, Hartfield, East Sussex, TN7 4AR

Project:	Drawing Name	Drawing Scale	Drawn by	
Bespoke Dwelling	SITE BLOCK & DRAINAGE PLAN	1:500 @ A4	Arch designer:	
1-7 School Lane			Simone P	
Upware Road		Date	Rev:	
Upware,	Drawing number: <b>P/08</b>	21/08/2018	INCV.	Solo Timber Frame
CB7 5ZR	Drawing number: 1700	21/00/2010		